

FULL YEAR TO 30JUNE 2011 RESULTS PRESENTATION

30 August 2011

IMPORTANT NOTICE AND DISCLAIMER

This presentation and these materials (together the "Presentation") has been prepared by Ausdrill Limited ABN 95 009 211 474 (ASX:ASL) ("Ausdrill") as a summary of Ausdrill's results for the full year to 30 June 2011. By participating in this Presentation or reviewing or retaining these materials, you acknowledge and represent that you have read, understood and accepted the terms of this Important Notice and Disclaimer.

This Presentation may contain forward looking statements concerning projected earnings, revenue, growth, outlook or other matters ("Projections") for the financial year ending 30 June 2012 or beyond. Any such Projections are based on assumptions which may differ materially from the actual circumstances which may arise. Ausdrill undertakes no obligation to update any Projections for events or circumstances that occur subsequent to the date of this Presentation or to keep current any of the information provided. Past performance is no guarantee of future performance.

Recipients of this Presentation are advised that the information contained in this Presentation is not legal, tax, accounting, investment or financial product advice and should not be used as the basis for making investment decisions in relation to Ausdrill securities. The information contained in this Presentation is for information purposes only and does not constitute an offer to issue, or arrange to issue, securities or other financial products. Ausdrill has no obligation to tell recipients if it becomes aware of any inaccuracy in or omission from the information in this Presentation. This Presentation has been prepared without taking into account the investment objectives, financial situation or particular needs of any particular person. You should consult your own advisors as to legal, tax, financial and related matters and conduct your own investigations, enquiries and analysis concerning any transaction or investment or other financial decision.

This Presentation, including opinions set out in it, is based on information compiled or prepared by Ausdrill from sources believed to be reliable, although such information has not been verified in all instances. No representation or warranty, express or implied, is made as to the fairness, accuracy, completeness or correctness of the information, opinions or conclusions contained in this Presentation. To the maximum extent permitted by law, none of Ausdrill, its directors, employees, advisors or agents, nor any other person, accepts any liability, including without limitation any liability arising out of fault or negligence, for any loss arising from the use of the information contained in this Presentation. In particular, no representation or warranty, express or implied, is given as to the accuracy, completeness, likelihood of achievement or reasonableness of any forecasts, Projections or prospects referred to in this Presentation.



CONTENTS

- 2011 Highlights
- Financial Performance
- Performance by Segment
- Safety
- Outlook
- Appendices



Financial Performance

- Revenue from operations up 32.3% to \$834.6 million
- EBITDA up 30.0% to \$195.4 million
- EBIT up 40.2% to \$112.9 million
- PBT up 53.7% to \$99.5 million
- Attributable NPAT up 52.1% to \$73.4 million
- Basic EPS up 14.4% to 27.13 cents per share (on an enlarged capital base)
- Final DPS up 8.3% to 6.5 cents per share (on an enlarged capital base)
- Return on average capital invested¹ increased from 10.0% to 11.5%



Operational Performance

- Brandrill integration completed
- High equipment utilisation
- Award of new production contracts in Africa by Perseus, Adamus and Golden Star and exploration contracts by BHPB and Newmont
- Award of new contracts in Australia by Central Norseman, Kimberley Metals, First Quantum Minerals and Mineral Resources
- Renewal of contract with FMG
- First coal seam gas drilling contract with Santos

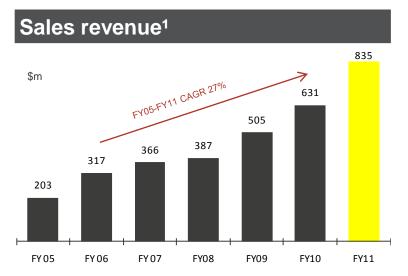


Strategic Performance

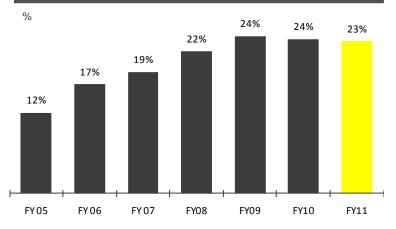
- Complete mining services strategy progressing and now includes minerals assaying laboratory and waterwell drilling
- Increased investment in plant and equipment
- Net debt to equity at 12.7% as at 30 June 2011
- Ausdrill is included in S&P/ASX 200 index



Ausdrill has achieved solid growth over consecutive years and profits are currently at record levels

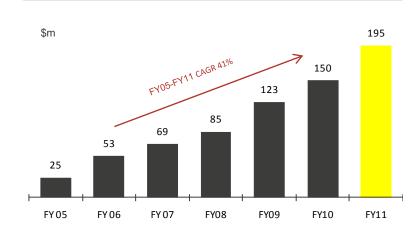


EBITDA margin



Full Year to 30 June 2011 Results Presentation 30 August 2011

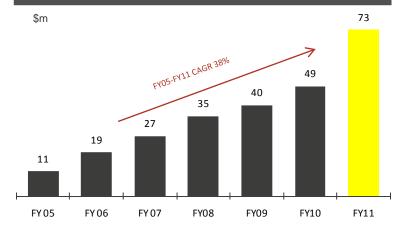
EBITDA¹



NPAT¹

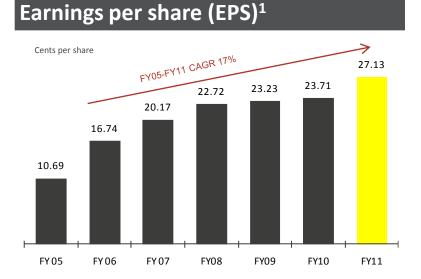
Note: CAGR = Compound Annual Growth Rate

¹From continuing operations

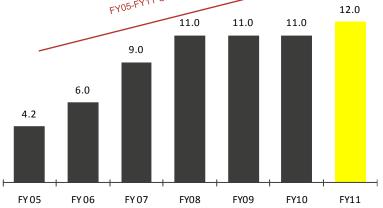


<u>Á</u>USDRILL

 Ausdrill has demonstrated consistency of earnings and returns to shareholders over a number of years



Dividend per share (DPS)¹ Cents per share FY05-FY11 CAGR 19% 11.0 11.0



Note: CAGR = Compound Annual Growth Rate ¹Basic EPS as reported; Total DPS as announced



FINANCIAL PERFORMANCE

12 months to 30 June 2011

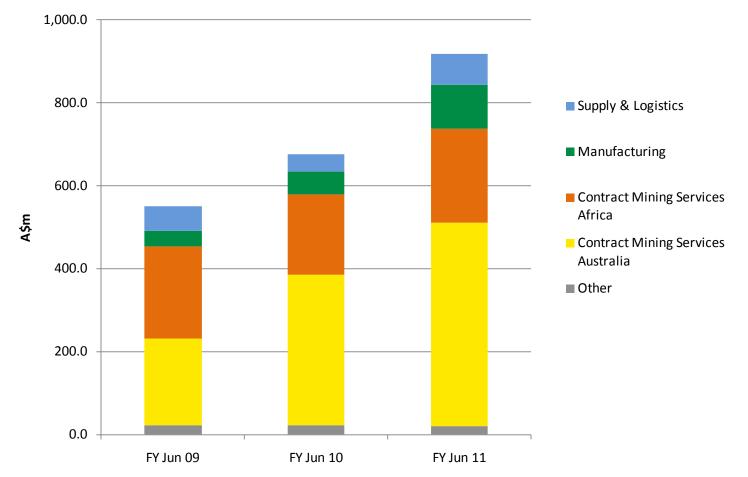


A\$ million	FY09	FY10	FY11	% Change from previous corresponding period
Revenue	505.5	631.0	834.6	32.3
EBITDA	122.7	150.4	195.4	30.0
EBITDA Margin	24.3%	23.8%	23.4%	
EBIT	70.3	80.5	112.9	40.2
EBIT Margin	13.9%	12.8%	13.5%	
Profit attributable to Ausdrill	40.2	48.3	73.4	52.1
Net Profit Margin	8.0%	7.6%	8.8%	
Return on Average Capital ¹	11.8%	10.0%	11.5%	

- Revenue and reported profits are at record levels
- Profits and margins include start up costs on new businesses: MinAnalytical, EDA, Zambia and Burkina Faso; Connector acquisition costs; unrealised FX losses and provisions on disputed amounts
- Effects of weather in Q1 2011



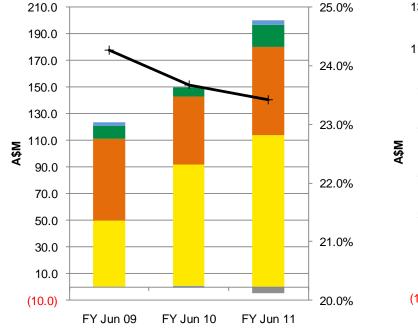
Revenue Composition



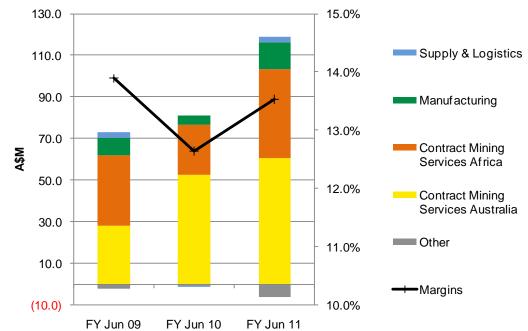
Revenue at record levels and increased in all segments



Segment Earnings and Margins



EBITDA and Margins



EBIT and Margins

- EBITDA margin includes new business start up costs, acquisition costs, provisions and unrealised FX losses
- EBIT margin improvement reflects better asset utilisation



FINANCIAL PERFORMANCE

Balance Sheet

A\$ millions	FY11
Cash and cash equivalents	140.7
Receivables	172.4
Inventories	139.0
Property, plant and equipment	542.8
Intangibles	34.7
Other Assets	40.2
Total Assets	1,069.7
Payables	142.6
Borrowings	223.6
Provisions	8.0
Other Liabilities	40.5
Total Liabilities	414.8
Shareholder Equity	654.9

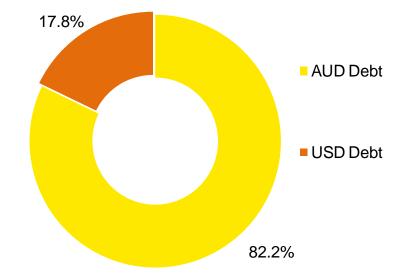
- At 30 June 2011 the Group had net debt of \$82.9 million
- Capital raising in April 2011 of \$132 million to fund growth
- NTA per share increased to \$2.06 per share



FINANCIAL PERFORMANCE

Group Debt Position

- At 30 June 2011 the Group had gross debt of \$223.6 million, net debt of \$82.9 million
- USD debt naturally hedged
- Net Debt to Equity is 12.7%
- Majority of debt is secured against \$339 million of property, plant and equipment
- No off balance sheet debt all associate funding has been internally funded, and no operating leases are used for P&E
- Net Interest Cover 8.4 times
- \$83.3 million of principal to be paid down in FY2012 in scheduled repayments (excludes \$10.0 million working capital facility)





FINANCIAL PERFORMANCE

Cashflow

A\$ million	FY11
Operating cash flows after interest and tax	117.3
Debt repayments	(97.6)
Capital expenditure	(123.0)
Proceeds from asset disposals	8.8
Share issue proceeds	129.6
Proceeds from secured borrowings	32.0
Purchase of business	(28.2)
Loan from Associates	0.6
Equity investments	(13.0)
Other movements	0.2
Cash flow before shareholder return	26.8
Dividends	(27.2)
Net Cash Flow	(0.5)

- Operating cash generated during period impacted by increase in working capital as revenue grows
- Higher level of capex to cater for actual and expected increase in activity
- Excludes capex under Hire Purchase agreements of \$56.1 million



Capital Expenditure

A\$ million		FY11
Australia	 Drill & Blast, Exploration 	48.8
	 Mining Services (Equipment Hire) 	27.6
		76.4
Africa	 Ghana 	62.5
	 Mali 	12.9
	 Tanzania 	2.2
	 Zambia 	8.9
	 Burkina Faso 	7.4
		94.0
Manufactu	ring	6.0
Supply & Logistics		0.2
Other		2.4
TOTAL		179.0

- Net capex spend in FY11 of \$170.3 million (incl HP's of \$82.8m)
- Depreciation of \$78.2 million
- FY2012 capex dependant on new work - committed capex of \$107 million at June 2011



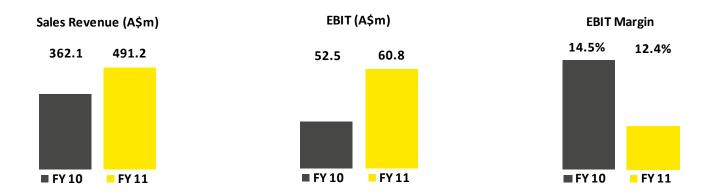
PERFORMANCE BY SEGMENT

12 months to 30 June 2011



CONTRACT MINING SERVICES

AUSTRALIA



- Brandrill integration completed
- Revenues increased due to first full year of Brandrill since acquisition and growth in business
- Ausdrill Mining Services showing full utilisation of hire fleet at year end
- Energy Drilling Australia set to benefit from activity in coal seam gas market
- Connector Drilling acquired on 21 February 2011
- MinAnalytical to commence laboratory services in Q4 of 2011
- Reported margins impacted by start-up costs (EDA and MinAnalytical), amortisation of intangibles, Connector acquisition costs and provision made on disputed receivable. Q1 also impacted moderately by unseasonal weather



CONTRACT MINING SERVICES

AFRICA

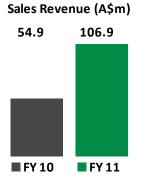


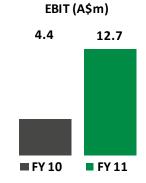
- Revenues higher from increased level of activity. Profits higher from improved performance at operations in Mali and AUMS
- Exploration fleet at full capacity now, expanded into Burkina Faso and Zambia
- Tanzania now providing base for expansion in East Africa e.g. BHPB contract in Zambia
- African Underground Mining Services (50% owned) has grown from 1 contract in 2009 to 5 in 2011
- Stronger A\$ has impacted on reported earnings if translated at 2010 rates then revenues and NPAT would be higher by A\$28 million and A\$3.9 million respectively

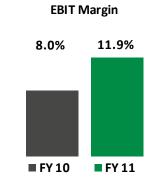


RESULTS OVERVIEW

MANUFACTURING







- All businesses comprising:
 - > Drilling Tools Australia;
 - Drill Rigs Australia;
 - Remet Engineers; and
 - DT HiLoad

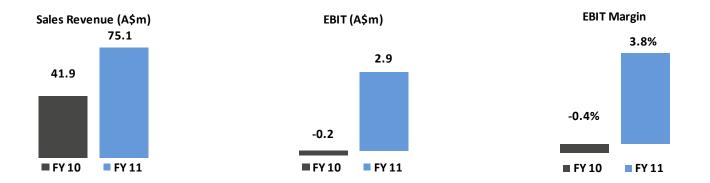
have recorded improved sales and profits

External sales make up almost half of segment sales



RESULTS OVERVIEW

SUPPLY AND LOGISTICS

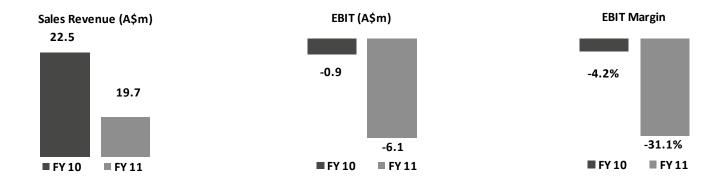


- Continuing improvement from increased level of activity
- External sales amounted to \$47.6 million



RESULTS OVERVIEW

OTHER



- Comprises Diamond Communications, Properties and Corporate overheads
- Diamond Communications reported improved result from operations in western half of Australia.
 NBN seen as additional opportunity
- EBIT includes realised FX losses in this segment of \$4.2 million



CONTRACT MINING SERVICES

AFRICAN UNDERGROUND MINING SERVICES

• Ausdrill share of African Underground Mining Services on a pro-forma basis

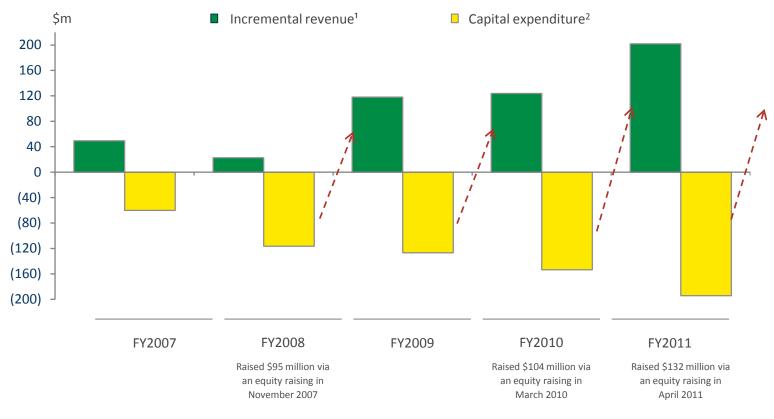
A\$000's	FY09	FY10	FY11
Revenue	13,090	21,526	61,651
EBITDA	2,324	3,552	15,571
EBITDA Margin	17.8%	16.5%	25.3%
EBIT	181	697	9,359
EBIT Margin	1.4%	3.2%	15.2%
Profit before tax	(380)	(91)	8,376
Net profit after tax	(203)	(98)	7,700

- Revenues and profits rising as AUMS increases activity levels
- Currently focussed in Ghana and Mali
- The reported results for Contract Mining Services Africa only includes the equity accounted share of profits of African Underground Mining Services (50% owned)



DEMONSTRATED GROWTH FROM NEW CAPITAL

 The Company has a track record of achieving strong revenue growth from disciplined capital expenditure



Note: Includes the impact of the Brandrill and Connector acquisitions

¹Incremental revenue over the prior comparable period

²Capital expenditure = Plant & equipment additions + business acquisitions – disposals



Full Year to 30 June 2011 Results Presentation 30 August 2011

- Work in hand from contracts (for the contract mining services business)
 A\$1.84 billion for FY12 onwards excludes all other business segments
- Diversified exposure to a range of commodities
- Approx. 70% of committed revenue from major contracts originates from gold mining projects (African contracts predominantly from gold operations)
- Steady run-off of work in hand over next 5 years. Based on current demand, replacement and new contracts expected to underpin work in hand over medium term
- Includes approx. A\$192 million currently contracted to AUMS (being Ausdrill's 50% share)



CONTRACT AWARDS

Key Contract awards during year AUSTRALIA

- 3 year extension from Fortescue for RC grade control at Christmas and Cloudbreak mines
- 6 month contract (with 9 month option to extend) to EDA from Santos for coal seam gas and exploration drilling in Roma, QLD
- 36 month contract from Mineral Resources for drill and blast at the Carina iron ore project
- 42 month contract from First Quantum Minerals for drill and blast at Ravensthorpe Nickel Operation
 - Synegex awarded explosive supply contract at both Carina and Ravensthorpe.
- 2 year contract for the supply of explosives at the DeGrussa Copper-Gold Project
- 36 month contract from Central Norseman Gold for mining services at Royal North
- 4 year contract from Kimberley Metals Group for mining services at Ridges Iron Ore project

AFRICA

- 63 month contract from Perseus for mining at the Ayanfuri mine in Ghana
- 36 month contract from Adamus for mining at the Nzema mine in Ghana
- 36 month contract from Golden Star Resources Limited for the Pampe mining operations at the Bogoso Gold Mine in Ghana
- 5th consecutive extension of contract from Newmont for exploration drilling at the Ahafo Gold mine in Ghana
- 12 month contract (with 12 month option to extend) from BHP Billiton for exploration drilling in Western Zambia



UPDATE ON RECENT ACQUISITIONS



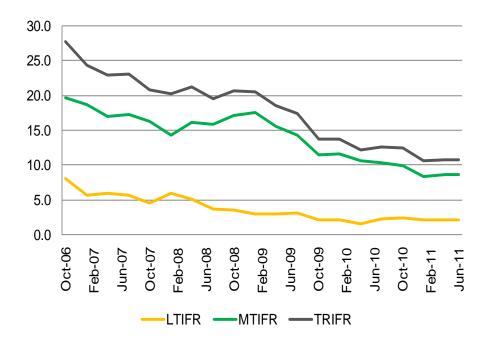


SAFETY



Full Year to 30 June 2011 Results Presentation 30 August 2011

SAFETY



LTIFR: Lost Time Injury MTIFR: Medical Treatment Injury TRIFR: Total Recordable Injuries (sum of LTI's and MTI's)

- Current Projects
 - Implementation of Event Management System
 - Rollout of Standard Work Procedures
 - Risk based compliance project continues
 - Frontline Leadership training programme implemented
 - Development of training package for Drilling Training
 - Quality based document management centre being developed
- Fatality at Cloudbreak within the maintenance part of the Equipment Hire business
- Fatality in Ghana during mining operations



OUTLOOK



Full Year to 30 June 2011 Results Presentation 30 August 2011

OUTLOOK

POSITIVES

- Establish new minerals assaying business and capitalise on acquisition of Connector Drilling
- Increase operations footprint in East Africa from base in Tanzania
- Mining sector activity remains strong
- Target of A\$1 billion in revenue for FY12 based on current work in hand and expected growth in sector
- Margins targeted to be similar to FY11

NEGATIVES

- Sourcing of skilled personnel remains an issue particularly in Australia
- Environment remains competitive and new equipment supply facing delays
- High Australian dollar impacts on African earnings



OUTLOOK

OUTSIDE OF OUR CONTROL

- Commodity prices remain strong, world economies still mixed and subject to uncertainty
- Effect and impact of further movements in exchange rates from the regions in which we operate

OPPORTUNITIES

- Tender activity remains high with opportunities both in Africa and Australia
- AUMS is presenting good growth opportunities in the West African region
- Good opportunity for further M&A activity as the industry looks for further consolidation
- Opportunity to increase participation in coal seam gas drilling through Energy Drilling Australia
- Add to Connector drilling with dewatering services
- Establish underground contract mining business
- Expand manufacturing capability and range of product



APPENDICES



Full Year to 30 June 2011 Results Presentation 30 August 2011

CONTRACT MINING SERVICES

AUSTRALIA



DRILL & BLAST

Production drilling and blasting services in open cut mines, plus production grade control services and civil construction.

Equipment

76 x Small diameter top hammer drills

85 x Large diameter rotary and DTH blasthole drills

7 x Purpose built probe drills

18 x RC grade control drills





EXPLORATION -KALGOORLIE

Reverse Circulation and Diamond Drilling on greenfield and brownfield sites throughout the Goldfields region. Includes a specialist lake fleet.

Equipment

15 x Diamond Drill Rigs

AUSDRILL

- 8 x RC Drill Rigs
- 3 x RAB Drill Rigs



AUSDRILL NORTHWEST

Ausdrill Northwest is an exploration drilling company specialising in RC and Diamond drilling within the northwest region of Western Australia's vast resource sector.

Equipment

10 x RC Drill Rigs

6 x Diamond Drill Rigs





AUSDRILL MINING SERVICES

Contract load and haul, plant hire, and plant maintenance services.

Equipment

- 55 x Haul trucks
- 5 x Excavators
- 4 x 992 F.E.L.
- 40 x Ancillary Fleet



CONTRACT MINING SERVICES

AUSTRALIA



CONNECTOR DRILLING

Connector Drilling is a multifaceted drilling company with significant experience in waterwell and exploration drilling.

Services include:

Water Monitoring Bores Water Production Bores

Dewatering Bores Artesian Bores

Equipment:

9 x Drilling rigs with significant support equipment





MINANALYTICAL LABORATORY SERVICES

Formed in late 2010, MinAnalytical is a quality-focused, independent analytical service company providing a range of geochemical and precious metals analyses to the mineral exploration and mining industry

New laboratory based in Canning Vale, WA.



ENERGY DRILLING AUSTRALIA

Energy Drilling Australia operates a high speed and high capacity drill rig to source Coal Seam Gas (CSG) or Coal Bed Methane (CBM).



SYNEGEX

Specialist bulk explosives provider.







CONTRACT MINING SERVICES

AFRICA



AFRICAN MINING SERVICES

Full mining service from exploration drilling to crusher feed and civil works.

Equipment

94 x 100t Dump trucks

30 x Hydraulic excavators

27 x Blast hole drills

7 x Grade control drills

15 x Exploration drills





AFRICAN UNDERGROUND MINING SERVICES

50/50 Joint Venture with Barminco servicing underground development in West Africa.

Equipment

20 x Trucks

- 8 x Loaders
- 9 x Development Drills
- 5 x Production Drills
- 5 x Diamond Drills
- 2 x Cubex DTH Drills





AUSDRILL TANZANIA

US\$150 million contract to perform drilling and blasting services at AngloGold Ashanti's Geita Gold Mine over 5 years.

Exploration work for various clients.

Equipment

- 14 x Blast hole rigs
- 2 x RC Drill rigs
- 2 x Diamond drill rigs





AUSDRILL ZAMBIA

Exploration drilling services contract with BHPB for an initial 12 month period commencing April 2011

Equipment

3 x Diamond drill rigs





MANUFACTURING



DRILLING TOOLS AUSTRALIA

Manufacturing business based in Canning Vale, WA producing product predominantly for internal consumption.

Product lines include drilling consumables and spare parts.

\$20 Million Facility opened in June 2009.





REMET ENGINEERS

Drill Pipe and consumable manufacturer based in Kalgoorlie and Canning Vale, WA.

Specializing in Reverse Circulation, Conventional, and Drill and Blast Drill Pipe with an extensive range of associated subs and stabilizers.

High quality materials used in complete product range.





DRILL RIGS AUSTRALIA

Drill Rig manufacturing business, producing RC rigs, grade control rigs, diamond drills, multipurpose drills and probe drills, mostly for internal consumption.

Cutting edge technology is utilised in drill rig manufacturing processes to produce the most precise, cost effective and maintenance-friendly drill rigs in the industry.





DT HI LOAD

DT HI-Load Australia is an Australian company designing and manufacturing heavy duty, lightweight trays for the international market that increase mine productivity and bottom line profitability.





SUPPLY, LOGISTICS & OTHER



SUPPLY DIRECT

Procurement and logistic services worldwide with offices in Perth, Australia, Surrey, UK, Johannesburg, South Africa and in Accra, Ghana.

Servicing our major clients into countries such as South Africa, Ghana, Mali, Mauritania, Eritrea, Tanzania, Asia, Bulgaria & Turkey.





DIAMOND

Construction services for the utility sector, majority of services to the telecommunications and power industries.

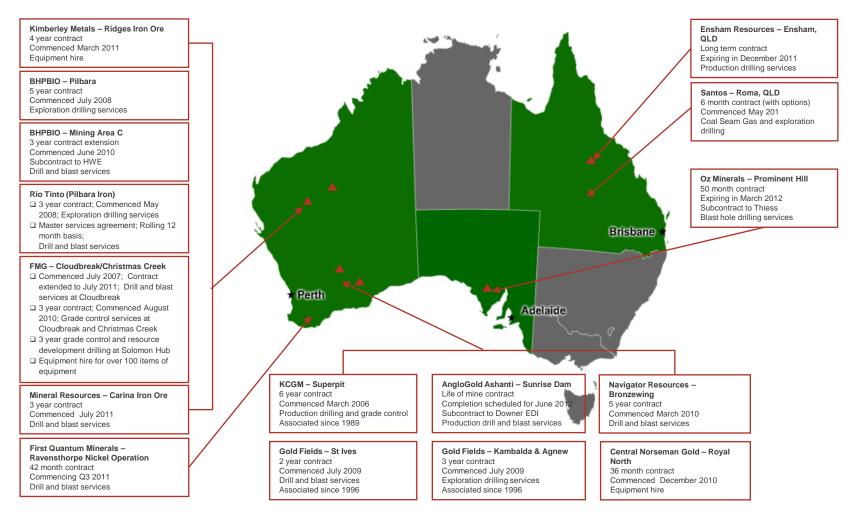




CURRENT MAJOR PROJECTS

CONTRACT MINING SERVICES

AUSTRALIA

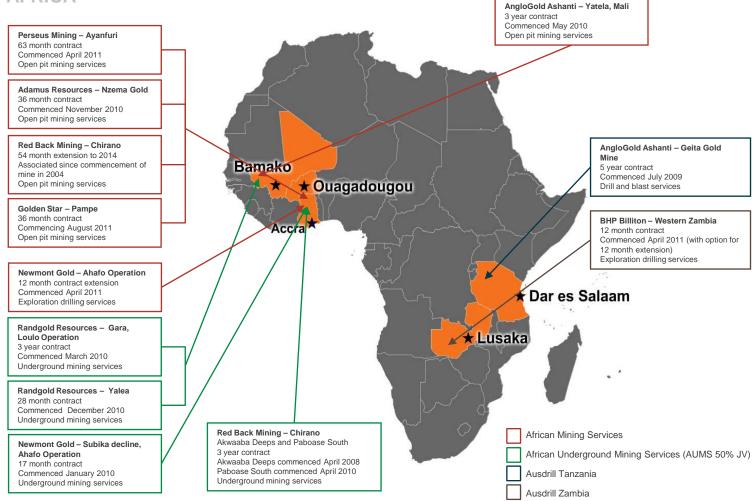




CURRENT MAJOR PROJECTS

CONTRACT MINING SERVICES

AFRICA





SUMMARY PROFIT & LOSS

A\$ million	FY09	FY10	FY11	% change from previous corresponding period
Revenue	505.5	631.0	834.6	32.3%
Materials	(196.7)	(209.0)	(283.8)	35.8%
Labour	(161.7)	(211.4)	(283.3)	34.0%
Rental and hire	(6.3)	(18.9)	(26.2)	38.8%
Depreciation & Amortisation Expense	(52.4)	(69.8)	(82.5)	18.2%
Finance Costs	(16.1)	(17.7)	(18.0)	1.8%
Share of Associates Profits/(losses)	(0.2)	(0.7)	3.6	597.4%
Other items	(14.4)	(38.7)	(44.9)	15.9%
Profit Before Tax	57.6	64.7	99.5	53.7%
EBITDA	122.7	150.4	195.4	30.0%
EBITDA Margin	24.3%	23.8%	23.4%	
EBIT	70.3	80.5	112.9	40.2%
EBIT Margin	13.9%	12.8%	13.5%	
Profit attributable to Ausdrill	40.2	48.3	73.4	52.1%
Net Profit Margin	8.0%	7.6%	8.8%	

Note: Columns may not add due to rounding





BALANCE SHEET

A\$ millions	FY09	FY10	FY11
Cash and cash equivalents	44.7	144.4	140.7
Receivables	94.0	134.9	172.4
Inventories	86.1	104.8	139.0
Property, plant and equipment	371.1	449.8	542.8
Intangibles	3.5	35.9	34.7
Other Assets	2.2	15.8	40.2
Total Assets	601.6	885.5	1,069.7
Payables	56.0	115.8	142.6
Borrowings	211.1	242.9	223.6
Provisions	4.1	7.5	8.0
Other Liabilities	24.4	17.8	40.5
Total Liabilities	295.5	384.0	414.8
Shareholder Equity	306.1	501.5	654.9
Net Debt	166.4	98.5	82.9

Note: Columns may not add due to rounding



CASHFLOW

A\$ millions	FY09	FY10	FY11
Receipts from customers (inclusive of GST)	528.8	644.4	842.0
Payments to suppliers and employees (inclusive of GST)	(455.8)	(487.4)	(705.9)
	73.0	157.0	136.1
Interest received	3.5	1.9	4.6
Interest and other costs of finance paid	(15.5)	(17.0)	(17.2)
Income taxes paid	(14.0)	(21.1)	(10.3)
Other	1.4	2.1	4.2
Net cash inflow from operating activities	48.4	123.0	117.3
Payment for purchase of business	(0.1)	0.1	(28.2)
Payments for purchase of equity investments	-	(6.4)	(13.0)
Payments for property, plant and equipment	(105.3)	(43.3)	(123.0)
Proceeds from sale of property, plant and equipment	22.3	2.7	8.8
Proceeds from sale of business	-	15.2	-
Other	(3.1)	(0.3)	0.8
Net cash (outflow) from investing activities	(86.2)	(32.1)	(154.6)
Proceeds from issues of shares and other equity securities	-	99.1	129.6
Proceeds from borrowings	60.0	3.5	32.0
Repayment of borrowings	(26.3)	(41.7)	(30.4)
Repayment of hire purchase and lease liabilities	(25.6)	(35.0)	(67.2)
Dividends paid to company's shareholders	(16.4)	(16.9)	(27.2)
Net cash (outflow) inflow from financing activities	(8.2)	9.0	36.7
Net (decrease) increase in cash and cash equivalents	(46.0)	99.9	(0.5)
Cash and cash equivalents at the beginning of the period	89.0	44.7	144.4
Effects of exchange rate changes on cash and cash equivalents	1.8	(0.2)	(3.2)
Cash and cash equivalents at end of period	44.7	144.4	140.7

Note: Columns may not add due to rounding



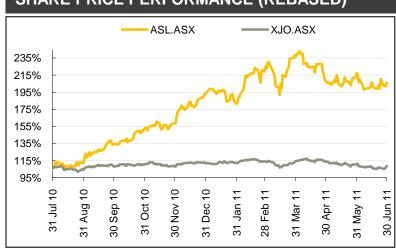
FIVE YEAR SUMMARY

A\$ million	FY07	FY08	FY09	FY10	FY11
Sales revenue	365.6	387.1	505.5	631.0	834.6
EBITDA	68.6	84.7	122.7	150.4	195.4
EBIT	41.6	55.8	70.3	80.5	112.9
EBIT to Sales Revenue	11.4%	14.4%	13.9%	12.8%	13.5%
Profit from continuing operations	26.6	35.3	40.2	48.6	73.3
Basic earnings per share - cents	20.17	22.72	23.23	23.71	27.13
Total Dividends per share - cents	9.0	11.0	11.0	11.0	12.0
Shareholders' Funds	151.2	280.7	306.1	501.5	654.9
Net tangible assets per share - \$	1.14	1.61	1.73	1.78	2.06
Net cash flows from operating activities	48.2	43.0	48.4	123.0	117.3
Net Debt	48.9	47.0	166.4	98.5	82.9
Net Debt/Equity	32.4%	16.7%	54.4%	19.6%	12.7%
Employees at Year End #	1,651	2,072	2,531	3,366	4,362



CORPORATE SNAPSHOT

Share price (close as at 30 June 2011)	\$3.31
Fully paid ordinary shares	301 million
Market capitalisation (undiluted)	\$998 million
Cash (as at 30 June 2011)	\$141 million
Debt (as at 30 June 2011)	\$224 million
Enterprise value	\$1,081 million
Net debt/Book equity	12.7%





DIRECTORS A	ND SENIOR MANAGEMENT
Terence O'Connor	Chairman, Non-executive Director
Wallace King	Deputy Chairman, Non-executive Director
Ronald Sayers	Managing Director
Terrence Strapp	Non-executive Director
Mason Hills	Non-executive Director
Mark Hughes	Chief Financial Officer
Alex McCulloch	Chief Operating Officer, GM Australia
John Kavanagh	General Manager, West Africa
José Martins	GM, Corporate Finance & Investor Relations
Domenic Santini	Company Secretary
Strati Gregoriadis	General Counsel

SUBSTANTIAL SHAREHOLDERS

Name	Shareholding
Ronald Sayers / Cherry Garden Nominees	12.04%
PM & JL Bartlett / Bremerton Group	5.31%
AMP Limited	5.20%
Invesco Australia Limited	5.00%





THANK YOU FOLLOW US AT ausdrill.com.au