

Disclaimer



This presentation has been prepared by Talisman Mining Limited.

This document contains background information about Talisman Mining Ltd current at the date of this presentation. The presentation is in summary form, has not been independently verified and does not purport be all inclusive or complete nor does it contain all the information that a prospective investor may require in evaluating a possible investment in Talisman Mining Ltd or its assets.

Recipients should conduct their own investigations and perform their own analysis in order to satisfy themselves as to the accuracy and completeness of the information, statements and opinions contained in this presentation.

This presentation is for information purposes only. Neither this presentation nor the information contained in it constitutes an offer, invitation, solicitation or recommendation in relation to the purchase or sale of securities in any jurisdiction. This document is not a prospectus and does not contain all of the information which would be required to be disclosed in a prospectus. This presentation may not be distributed in any jurisdiction except in accordance with the legal requirements applicable in such jurisdiction. Recipients should inform themselves of the restrictions that apply in their own jurisdiction. A failure to do so may result in a violation of securities laws in such jurisdiction.

This presentation does not constitute investment advice and has been prepared without taking into account the recipient's investment objectives, financial circumstances or particular needs and the opinions and recommendations in this presentation are not intended to represent recommendations of particular investments to particular persons. Recipients should seek their own professional, legal, tax, business and/or financial advice when deciding if an investment is appropriate. All securities transactions involve risks, which include (among others) the risk of adverse or unanticipated market, financial or political developments. To the fullest extent permitted by law, Talisman Mining Ltd and its related bodies corporate, its directors, officers, employees and representatives (including its agents and advisers), disclaim all liability and take no responsibility for any part of this presentation, or for any errors in or omissions from this presentation arising out of negligence or otherwise and do not make any representation or warranty, express or implied, as to the currency, accuracy, reliability or completeness of any information, statements, opinions, estimates, forecasts, conclusions or other representations contained in this presentation. This presentation may include forwardlooking statements. These forward-looking statements are not historical facts but rather are based on Talisman Mining Ltd.'s current expectations, estimates and assumptions about the industry in which Talisman Mining Ltd operates, and beliefs and assumptions regarding Talisman Mining Ltd.'s future performance. Words such as "anticipates", "expects", "intends", "plans", "believes", "seeks", "estimates", "potential" and similar expressions are intended to identify forward-looking statements. Forward-looking statements are only predictions and are not guaranteed, and they are subject to known and unknown risks, uncertainties and assumptions, some of which are outside the control of Talisman Mining Ltd. Past performance is not necessarily a guide to future performance and no representation or warranty is made as to the likelihood of achievement or reasonableness of any forward-looking statements or other forecast. Actual values, results or events may be materially different to those expressed or implied in this presentation. Given these uncertainties, recipients are cautioned not to place reliance on forward looking statements. Any forward looking statements in this presentation speak only at the date of issue of this presentation. Subject to any continuing obligations under applicable law and the ASX Listing Rules, Talisman Mining Ltd does not undertake any obligation to update or revise any information or any of the forward looking statements in this presentation or any changes in events, conditions or circumstances on which any such forward looking statement is based.

Talisman – Asset Portfolio



NSW Lachlan Copper-Gold Project

- Commanding landholding in highly mineralised region
- Immediate drill success at Blind Calf 13m @ 5.7% Cu¹ and 21m @ 2.67% Cu⁶
- +40 base metal and gold targets already identified
- Active drill programs planned through 2019

Sinclair Nickel Project

- Historic nickel mine and +350ktpa Processing Plant in prospective nickel belt
- Resource base of 720,000t @ 2.3% Ni for 16,200t of contained nickel²
- **Exploration target** 13,700 19,900t of contained nickel² supports resource growth
- Near-mine and regional exploration opportunities

Strong Balance Sheet

- Cash Balance of \$12.6M at 31 March 2019 and no debt
- Sale of 30% JV interest in 2018 realised net cash of \$58.2M⁷
- Significant return to shareholders of \$41 million (\$0.22 per share)
- 1% NSR retained on sale of JV tenements 7





Corporate Snapshot



Experienced and Diverse Executive Team and Board

Dan Madden - Managing Director

Tony Greenaway - General Manager Geology

Shaun Vokes - Chief Financial Officer and Company Secretary

Jeremy Kirkwood - Non-Exec Chairman

Brian Dawes - Non-Exec Director

Karen Gadsby - Non-Exec Director

Experienced resource executives who have worked for junior and major resource companies and are supported by a Board with a wide range of experience across the resource spectrum and within investment banking.



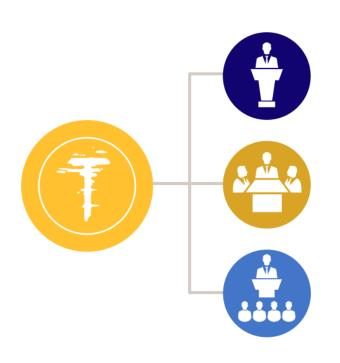
Capital Structure	
Shares on Issue	185.7M
Unlisted Options	5.97M
Market Capitalisation (~8.5c)	~A\$16M
Cash (at 1 April 2019)	A\$12.6M
Substantial Shareholders	
Kerry Harmanis	~18%



Talisman overview - Strategy, Corporate Philosophy and Core Beliefs



Maximise value to shareholders through exploration, discovery and development or commercialisation of high value mineral resource opportunities in base and precious metals within Australia



OWNERSHIP

- Behave and act as business owners
- ▶ Be accountable for our decisions and actions what we say is what we do
- Share our journey to create value for all stakeholders

VALUE CREATION

- Focused on maximising the core value of our assets
- > Optimising the effectiveness and efficiency of money going into the ground to shorten the time frame to success
- **Remaining focused** on value-add exploration activities.

RELATIONSHIPS

- Develop mutually beneficial partnerships and opportunities
- ▶ Build strong commitment across our team and with stakeholders
- **Collaborative approach** to build solid relationships

Occupational Health, Safety, Environment and Community

-The health and well-being of our people is central to our approach to business and we are committed to ensuring a safe workplace for our employees and contractors.

-We aim to comply with all environmental requirements and to minimise the impact of our activities in the areas in which we operate.

-We engage with all stakeholder to ensure our activities are in line with the expectations and requirements of the communities in which we operate.

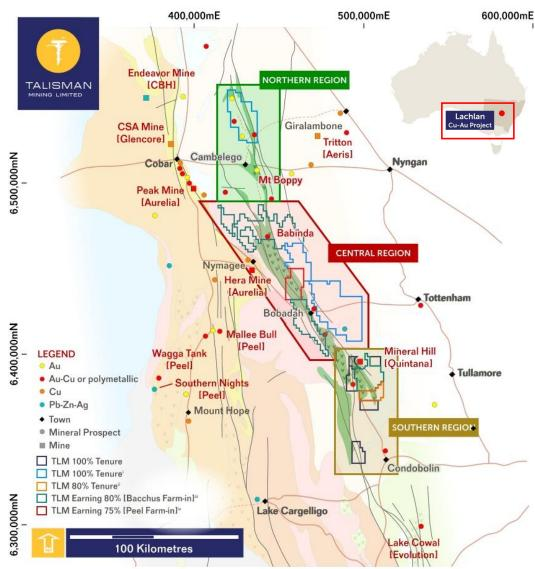


Lachlan Cu-Au Project – an exploration hotspot



Highly prospective geology and significant potential for further substantial base/precious metal discoveries

- Dominant position in highly mineralised but underexplored mining district
 - Production and current reserves estimate: 20.3Mt Cu; 104Moz Au;
 1,193Moz Ag³
- Exploration hotspot characterised by new discoveries and active corporate transactions
- Well developed infrastructure with multiple regional processing opportunities
- Covers an extensive strike extent along the Gilmore suture
- Prospective for a variety of deposit types:
 - Low sulphidation epithermal gold and base metal deposits (similar to Mineral Hill)
 - Structurally controlled gold deposits (similar to Mt Boppy)
 - Structurally controlled copper deposits
 - Cobar-style gold and base metal deposits
 - Skarn deposits



Lachlan Cu-Au Project



Cost effective staged exploration to identify and test drill targets

- Comprehensive geological/exploration review in late 2018/early 2019:
 - 44 exploration targets identified with potential to host significant gold or base metal mineralisation 8
- Highest priority targets are reviewed in conjunction with new exploration information in an ongoing iterative process

Stage 1 – Reconnaissance

Conceptual targets and Prospect areas with anomalies defined from surface sampling programs subject to geochemical analysis (soils, auger drilling) and regional geophysical survey



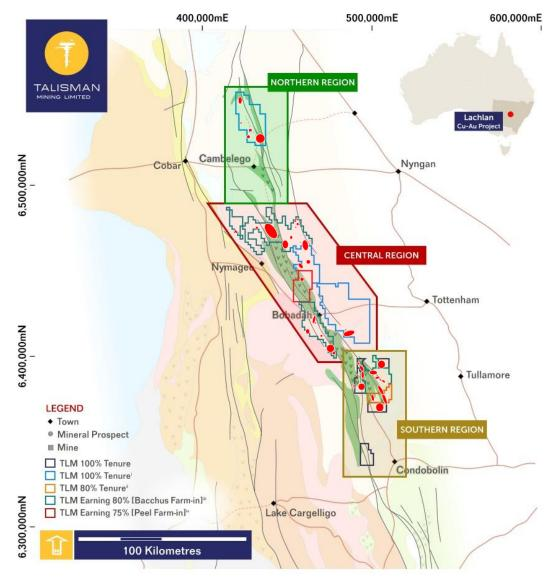
Stage 2 – Target Development

Prospect areas with known gold or base metal mineralisation intersected in bedrock drilling in addition to anomalies defined from surface sampling programs subject to initial RC drilling and DHEM



Stage 3 - Refined Targeting

Prospect areas with economic grade mineralisation and/or economic width intersection subject to follow-up RC and Diamond Drilling

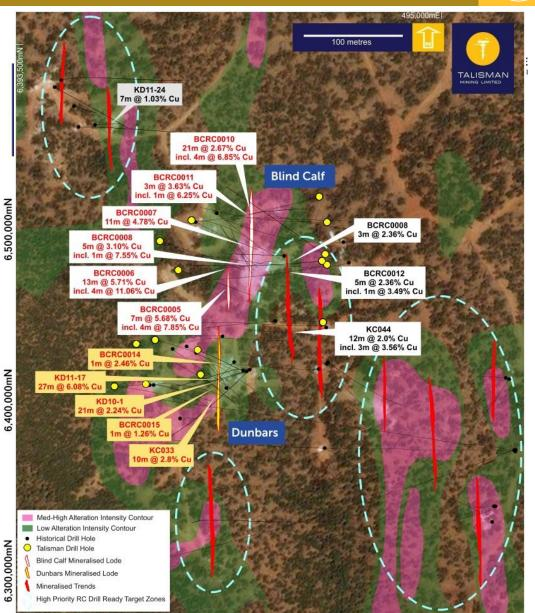


Lachlan Cu-Au Project - Southern Region



Promising targets surrounding Blind Calf to be drill tested

- Targeting structurally hosted high-grade Cu mineralisation on NW-SE and N-S cross cutting structures
- Regional structural mapping highlights multiple untested parallel lode systems
- Represent new high-priority drill-ready (Stage 3) targets and comprise:
 - Proximal high-grade parallel lodes in the immediate footwall to the Blind Calf mineralisation;
 - Down plunge extensions to the Blind Calf-Dunbars lode system;
 - Outcropping quartz veining with strong associated alteration and copper mineralisation to the southeast of Blind Calf;
 - Untested outcropping quartz veins with strong associated alteration along strike directly to the south of the Dunbars mineralisation; and
 - An outcropping lode system to the northwest of Blind Calf, where historic drilling has returned shallow copper mineralisation
- Drill testing of seven new target areas in June quarter 2019

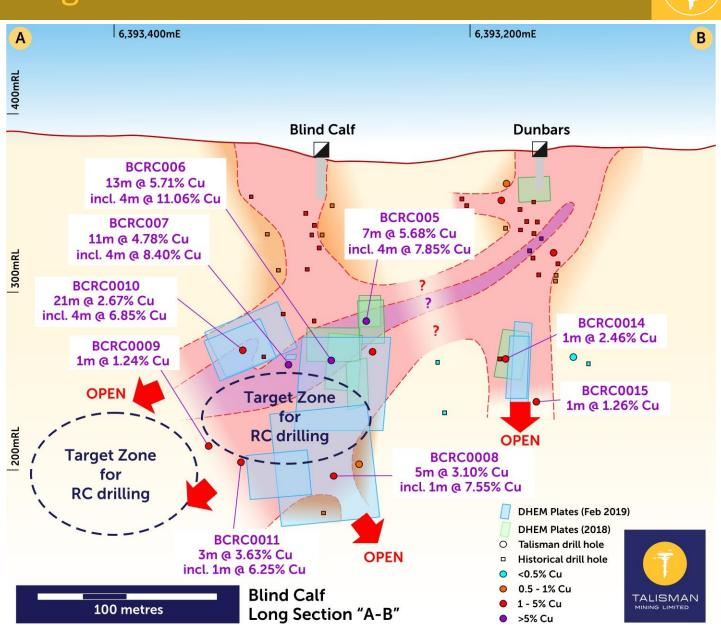


Lachlan Cu-Au Project - Southern Region



High-grade Copper discovery at Blind Calf

- The most advanced target within the Lachlan Cu-Au Project with immediate drilling success
- Multiple, high-grade copper lodes that remain open at depth and untested along strike
- Assay results returned from RC drilling include:
 - BCRC006: 13m @ 5.71% Cu, from 129m downhole
 (incl 4m @ 11.06% Cu) ¹
 - BCRC007: 11m @ 4.78% Cu, from 127m downhole
 (incl 4m @ 8.40% Cu) 4
 - BCRC008: 5m @ 3.10% Cu, from 199m downhole
 (incl 1m @ 7.55% Cu) ⁶
 - BCRC010: 21m @ 2.67% Cu, from 117m downhole (incl 4m @ 6.85% Cu) ⁶
- Significant potential:
 - Current interpretation consists of high-grade lodes within broader mineralisation
 - Mineralisation open down plunge in all directions
 - Multiple DHEM conductors to be tested
- Extended RC drilling program to be undertaken in June quarter 2019

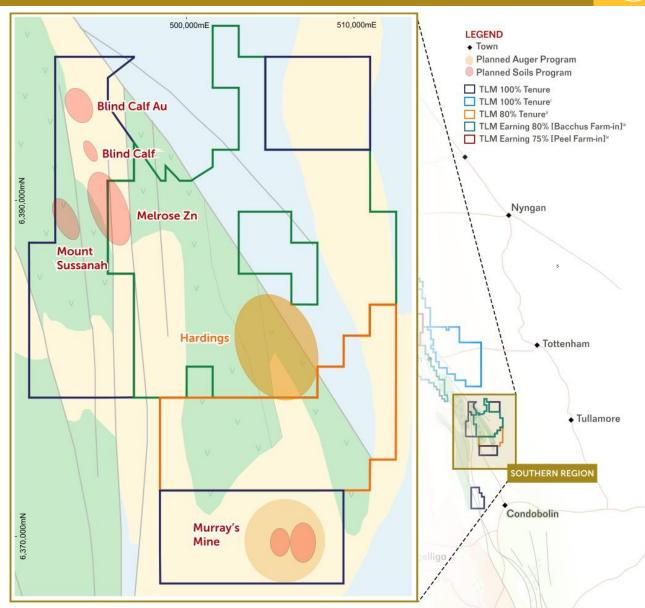


Lachlan Cu-Au Project - Southern Region



Regional Work

- Distinct target areas identified over regional scale structures
- Target areas comprise:
 - Areas with historic shallow mining activity, with mapped strong alteration and quartz veining;
 - Conceptual target areas identified from regional geophysics, where field mapping / prospecting has identified outcropping gossanous material; and
 - Historic gold-in-regolith geochemical anomaly with historic workings
- Upcoming activities include:
 - Auger drilling and soil sampling across new Stage 2 target areas including: Hardings, Murrays Mine and Blind Calf Au target
 - Analysis of regional airborne magnetic survey data
 - Potential additional airborne and/or ground magnetics, gravity and electrical (IP/ EM) surveys



Lachlan Cu-Au Project - Central Region

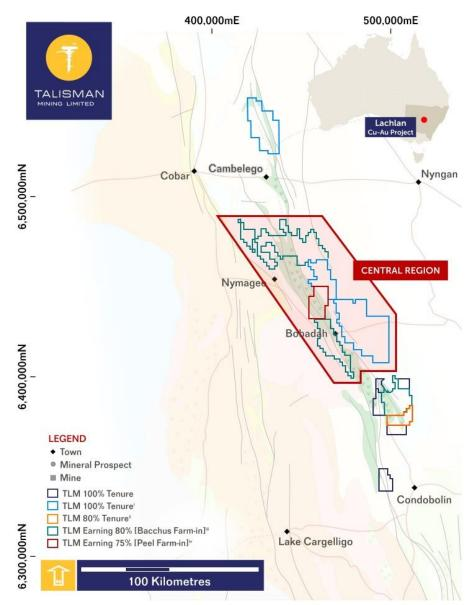


Project Overview

- Straddles highly prospective Canbelego-Mineral Hill Rift sequence
- Prospective for Cu, Au and base metals
- Drill programs undertaken by Talisman to date includes auger and RC drilling at Noisy Ned and Cumbine Prospects
- Multiple target areas over regional scale structures identified for testing





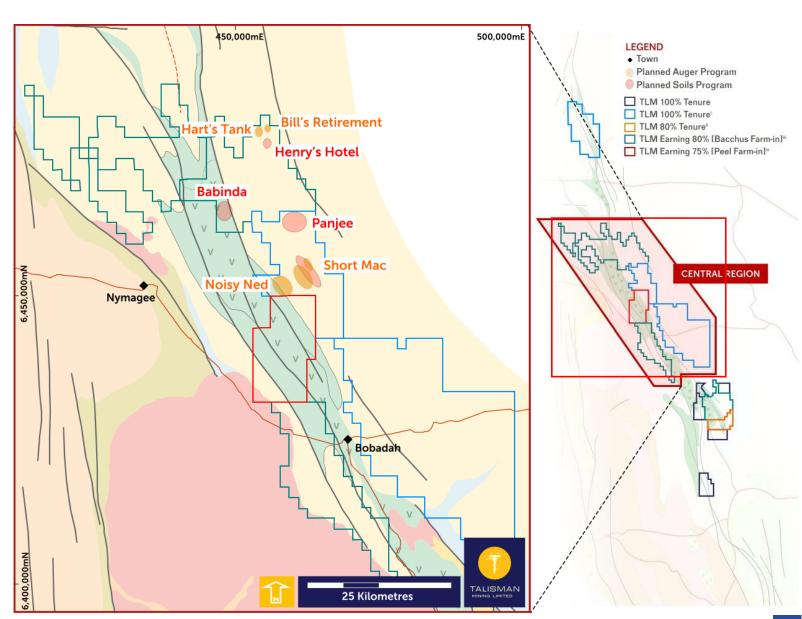


Lachlan Cu-Au Project - Central Region



Upcoming Activities

- Noisy Ned
 - Large, coherent base metal anomaly identified from Stage 1 auger drilling 5
 - First pass RC drilling in late 2018 returned broad zones of zinc, lead and copper mineralisation including zones of fresh metal sulphides ⁶
 - Auger drilling to extend geochemical coverage to the east where the geological model is untested and closer to structurally important Gilmore Suture
- Auger drilling and soil sampling across new Stage 2 target areas including: Bills Retirement, Short Mac, Babinda, Panjee and Henry's Hotel
- Analysis of regional airborne magnetic survey data
- Potential additional airborne and/or ground magnetics, gravity and IP/ EM surveys



Lachlan Cu-Au Project - Northern Region

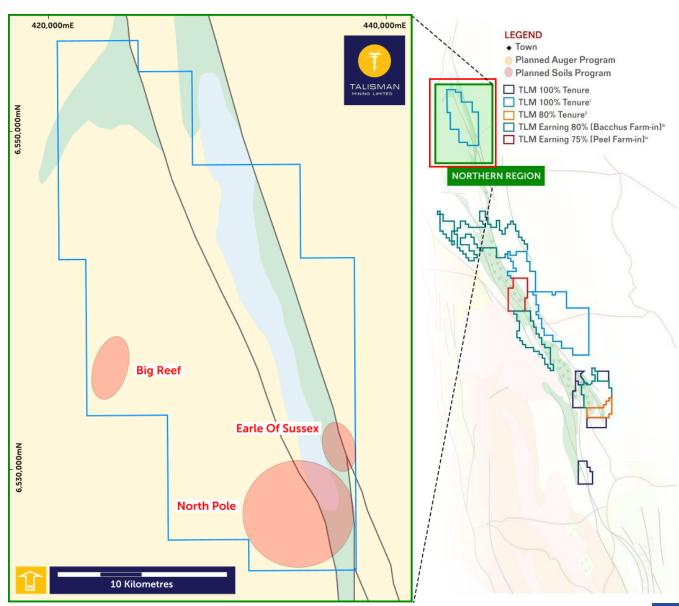


Widespread gold potential in historic gold mining region

- Located along the large crustal scale Gilmore Suture
 Zone, north of the Mt Boppy Mine (historic production +400koz Au)
- Multiple known historic mineral occurrences Cobra Shaft, Earl of Sussex and Big Reef prospects
- Limited modern systematic exploration undertaken to date

Upcoming Activities

- Upcoming activities include soil sampling program across new Stage 2 target areas including; Big Reef, Earle of Sussex and North Pole
- Analysis of regional airborne magnetic survey data
- Potential additional airborne and/or ground magnetics, gravity and IP/ EM surveys



Lachlan Cu-Au Project



Exploration Work for 2019 Financial Year

Southern Region

- Blind Calf Prospect targeted extensional RC drilling
- Blind Calf and Dunbar Lode system RC drilling
- Auger and soil sampling at multiple targets
- Review of airborne mag survey data and further target identification

Central Region

- Auger drilling at Noisy Ned Prospect targeting extension of known Zn-Cu-Pb anomaly
- Auger and soil sampling at multiple targets
- Further testing of Cumbine Prospect
- Review of airborne mag survey data and further target identification

Northern Region

- Auger and soil sampling at multiple targets
- Reconnaissance mapping
- Review of airborne mag survey data and further target identification







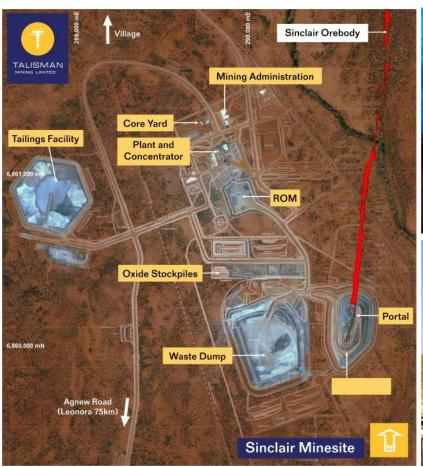


Sinclair: Development potential under right market conditions



Substantial infrastructure in place with significant replacement value

- 350ktpa concentrator
- Open pit, decline and underground mine
- 200-person accommodation village
- Administration buildings and stores
- Exploration office and core yard
- Mining contractor facilities











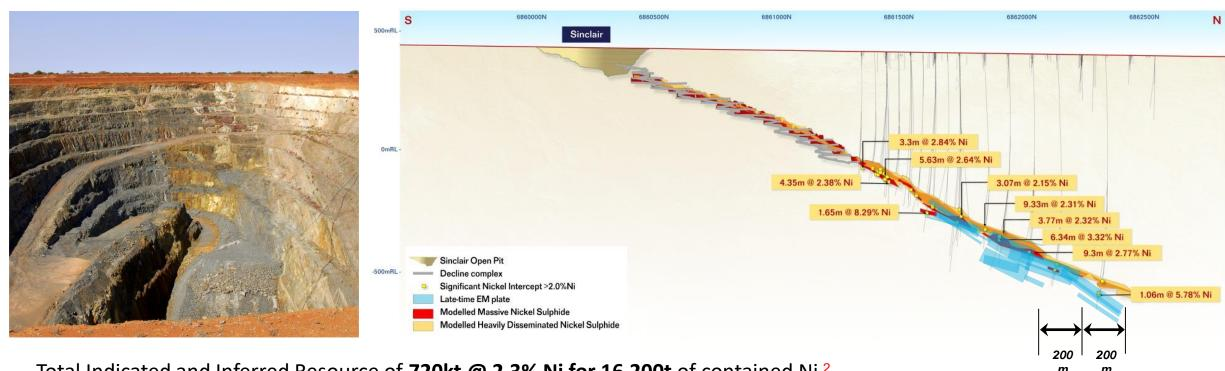


A recommencement of operations at Sinclair, subject to near-mine exploration success, has the potential for reduced capital intensity and fast-tracked transition to production

Sinclair: Sinclair Resource Mine Extension and Remnants



JORC 2012 Indicated and Inferred Resource underpins potential mining inventory



- Total Indicated and Inferred Resource of 720kt @ 2.3% Ni for 16,200t of contained Ni 2
 - Indicated and Inferred remnant nickel sulphide adjacent to existing mine development
 - Inferred extensional mineralisation continuing immediately down plunge for 500 metres
- Supported by Exploration Target:
 - Range of **670kt @ 2.0% Ni for 13,700t** contained Ni and **790kt @ 2.5% Ni for 19,900t** of contained Ni ² continuation of down-plunge mineralisation for a further 700m based on limited drilling
- Multiple EM plates support the potential for continuity of mineralisation down-plunge and along strike

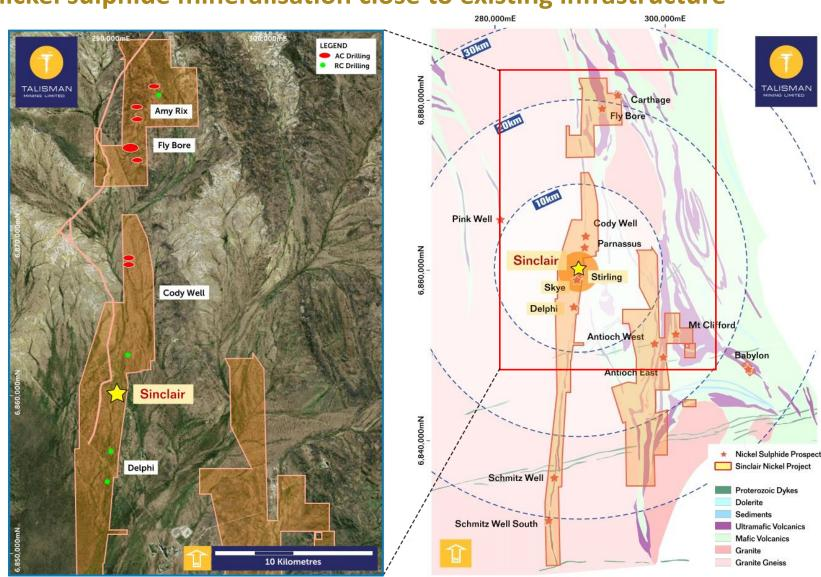
Sinclair: Regional Exploration




Potential for discovery of nickel sulphide mineralisation close to existing infrastructure

2019 Exploration Plan

- Multiple ultramafic trends over strike length approximately 80km and within 30km of existing infrastructure on granted mining tenure
- Aircore and RC drill testing of multiple structural, geophysical and geochemical targets completed in the March 2019 quarter and results pending
- Continued focus on the costefficient generation and testing of potentially high value new targets into 2019





The Talisman Investment Case



A value-focussed team driving shareholder returns from exceptional gold, copper and nickel assets

Proven track record of creating value for Talisman shareholders

- Realised \$58M from the sale of Springfield JV interest (net of debt) which facilitated a \$40M capital return and strong funding base for future activities
- Low cost entry into large, prospective NSW region provides ideal platform to create shareholder value

Exploration ramping up at the Lachlan Cu-Au Project

- Significant potential for discovery of substantial Cu, Au and base metal deposits
- Baseline work has generated a pipeline of 40+ exploration targets to be advanced in 2019
- Follow-up drilling of high grade Cu intersections at Blind Calf in June quarter the first of multiple, high impact programs planned for 2019

Examining value creating opportunities at the Sinclair Nickel Project

- Regionally strategic 350ktpa processing plant & associated infrastructure
- Sinclair Resource and Exploration Target underpin potential for fast track, low cost return to production





Appendix 1: Competent Persons' Statements



Exploration Results and Exploration Targets

Information in this presentation that relates to Exploration Results an Exploration Targets is based on, and fairly represents information and supporting documentation complied by Mr Anthony Greenaway, who is a member of the Australasian Institute of Mining and Metallurgy. Mr Greenaway is a full-time employee of Talisman Mining Ltd and has sufficient experience which is relevant to the style of mineralisation and types of deposits under consideration and to the activities undertaken to qualify as a Competent Person as defined in the 2012 Edition of the "Australian Code for Reporting of Mineral Resources and Ore Reserves". Mr Greenaway has reviewed the contents of this presentation and consents to the inclusion in this presentation of all technical statements based on his information in the form and context in which they appear.

No new information that is considered material is included in this document. All information relating to exploration results has been previously released to the market and is appropriately referenced in this document. JORC tables are not considered necessary to accompany this document.

References:

- 1 Refer ASX Announcement dated 18 June 2018 "RC Drilling At Blind Calf Returns Strong Initial Cu Results".
- ² Information in this release that relates to the Sinclair Nickel Project JORC Mineral Resource estimate is information previously published by Talisman and is available on the Talisman and ASX websites (see announcement "Sinclair Nickel Project Mineral Resource", dated 31 August 2018 (Talisman Announcement)). For full details of the Sinclair Nickel Project Resource estimate, including the Competent Person's Statement related to the estimation of the Sinclair Nickel Project Mineral Resource, please refer to the Talisman Announcement.
- ³ http://www.resourcesandenergy.nsw.gov.au/miners-and-explorers/geoscience-information/products-and-data/factsheets
- 4 Refer ASX Announcement dated 5 July 2018 "Further High-Grade Cu Hits & New EM Conductors at Blind Calf".
- ⁵ Refer ASX Announcement dated 17 May 2018 "Lachlan Cu-Au Project Update Cu-Zn-Pb Anomaly identified".
- 6 Refer ASX Announcement dated 30 November 2018 "Lachlan Project Update: More High-Grade Copper at Blind Calf".
- Refer ASX Announcement dated 12 October 2018 "Talisman completes sale of its 30% interest in the Springfield Project".
- 8 Refer ASX Announcement dated 14 February 2019 "Lachlan Project Update: Drilling to test multiple DHEM anomalies at Blind Calf and other new target areas".

Figure References

- As previously announced to the ASX, Haverford Holdings Ltd (Haverford), a 100% owned subsidiary of Talisman, has entered into a Farm-In Agreement (Farm-in) with Bacchus Resources Pty Ltd (Bacchus) over certain Lachlan Cu-Au Project tenements. In accordance with the terms of the Farm-in:
 - Haverford can earn up to a 80% interest in the Bacchus Tenements (EL8547, EL8547, EL8638, EL8657, EL8658 and EL8680) by sole funding \$2.3M of on-ground exploration expenditure over four years; and
 - Should Haverford earn an interest in the Bacchus Tenements, Bacchus is entitled to receive a 20% interest in the Haverford Tenements (EL8615, EL8659 and EL8677). Should Haverford not earn an interest in the Bacchus Tenements, Bacchus may elect to take a 20% interest in the Haverford Tenements.
 - Should Haverford earn into the Bacchus Tenements, a formal joint venture will be entered into which provides that Bacchus will be free carried for 10% of its joint venture interest until a decision to mine. Post a decision to mine, Bacchus can then elect whether to contribute or not, if Bacchus elects not to contribute, Haverford shall acquire Bacchus' interest in the joint venture for 95% of fair value as agreed by the joint venture participants.
- ii As previously reported, Haverford Holdings Pty Ltd (Haverford), a 100% owned subsidiary of Talisman, entered into a stand-alone joint venture with Bacchus Resources Pty Ltd (Bacchus) in relation to EL8814, to be owned by Haverford (80%) and Bacchus (20%) and to be known as the Mt Nobby JV. However, Talisman notes that activities have not yet commenced on EL8814 and that it has provided notice to Bacchus of its withdrawal from that joint venture. Accordingly, Talisman is progressing the transfer of its interest in EL8814 to Bacchus. This withdrawal in respect of the Mt Nobby JV does not affect the Farm-In Agreement between Haverford and Bacchus over certain of the Lachlan Cu-Au project tenements.
- iv As previously announced to the ASX, Haverford has entered into a Farm-In Agreement (Farm-in) with Peel Mining Limited (ASX:PEX) over PEX's Mt Walton (EL8414) and Michelago (EL8451) Projects (collectively the Peel Tenements). In accordance with the terms of the Farm-in, Haverford can earn up to a 75% interest in the Peel Tenements by sole funding \$0.7M of on-ground exploration expenditure over five years.

Appendix 2: Corporate -Top 20 Shareholders



TOP 20 SHAREHOLDERS

Rank	Name	01 Apr 2019
1	HARMAN NOMINEES PTY LTD	11,111,111
2	ROCKET SCIENCE PTY LTD	7,384,820
3	TYCHE HOLDINGS PTY LTD	6,400,001
4	TWYNAM INVESTMENTS PTY LTD	5,665,000
5	JETOSEA PTY LTD	5,071,592
6	HARMANIS HOLDINGS PTY LTD	4,437,575
7	TYCHE HOLDINGS PTY LTD	3,850,000
8	TYCHE HOLDINGS PTY LTD	3,510,000
9	HARMANIS HOLDINGS PTY LTD	3,080,451
10	JAYLEAF HOLDINGS PTY LTD	3,000,000
11	BACK 9 INVESTMENT MANAGEMENT PTY LIMITED	2,900,000
12	INVESTMENT HOLDINGS PTY LTD	2,500,000
13	HSBC CUSTODY NOMINEES (AUSTRALIA) LIMITED	2,470,425
14	BACK9 INVESTMENT MANAGEMENT PTY LTD	2,000,000
15	SIREB PTY LTD	1,904,464
16	JETOSEA PTY LTD	1,851,201
17	MRS JASMINE KAILIS	1,825,000
18	MR PETER CHARLES WIGHAM	1,640,500
19	MR BRIAN ERNEST ZUCAL & MR STEPHEN BRIAN ZUCAL	1,550,000
20	KLIP PTY LTD	1,500,000
		73,652,140

Rank	Nam e	01 Nov 2018
1	HARMAN NOMINEES PTY LTD	11,111,111
2	TY CHE HOLDINGS PTY LTD	6,400,001
3	TWYNAM INVESTMENTS PTY LTD	5,665,000
4	HARMANIS HOLDINGS PTY LTD	4,437,575
5	JETOSEA PTY LTD	4,321,592
6	TYCHE HOLDINGS PTY LTD	3,850,000
7	TYCHE HOLDINGS PTY LTD	3,510,000
8	HARMANIS HOLDINGS PTY LTD	3,080,451
9	GROSVENOR PIRIE MANAGEMENT LTD	3,050,000
10	JAYLEAF HOLDINGS PTY LTD	3,000,000
11	HSBC CUSTODY NOMINEES (AUSTRALIA) LIMITED	2,854,446
12	BACK9 INVESTMENT MANAGEMENT PTY LTD	2,550,000
13	INVESTMENT HOLDINGS PTY LTD	2,500,000
14	MR WILLIAM ANTHONY MURRAY	2,415,298
15	J P MORGAN NOMINEES AUSTRALIA PTY LIMITED	2,237,445
16	NATIONAL NOMINEES LIMITED	2,133,499
17	JETOSEA PTY LTD	2,090,396
18	SIREB PTY LTD	1,904,464
19	BNP PARIBAS NOMINEES PTY LTD	1,753,964
20	MR PETER CHARLES WIGHAM	1,530,500
_		70,395,742